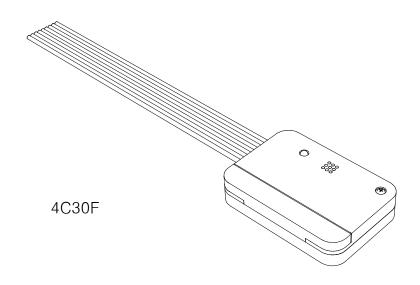
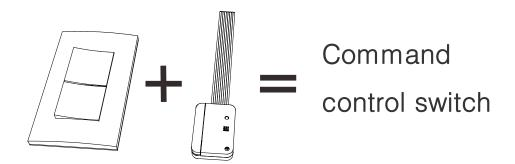
Appearances





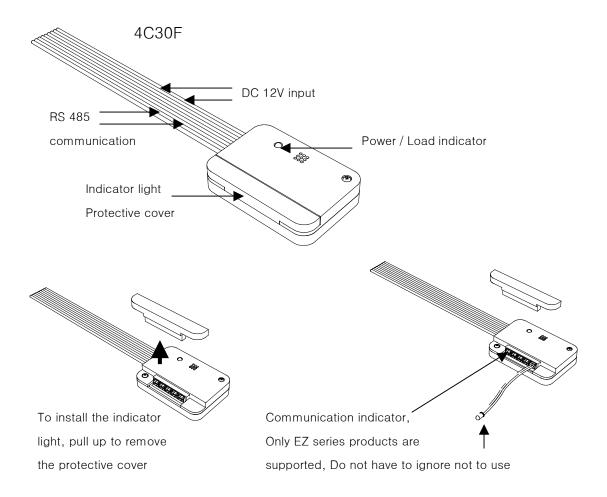
Introduction

General wall switches are used as a simple light switch, gives the impression that simply turn on or off the ceiling lighting. The

4C30F has changed the wall switch function. 4C30F hidden in the wall junction box inside! And traditional switches and become a full electronic switch. When you press the switch, its function ever-changing, Example: control the air conditioning. multi-channel lighting Control macro program, curtains, projectors, screen movements and audio-visual systems and other equipment, and even 4C30F DI contacts can be connected to the anti-theft device with reed, integrated security defense system or control host.

Usually the two types of wall switches, One is the traditional rocker switch (1 or 2 way switches), this switch has been used as a traditional light switch, The other for the bell switch (Push buttons), most of this switch as a trigger, or dimming control, 4C30F can be selected by the program definition which type of switch, the 4C30F integration into your planning case, it will be your best choice

Hardware



Specifications

- With digital DI * 4 contacts can be applied to the wall switch / detection components / access control systems
- Digital DI contact action can be connected to the general switch or bell switch

With power and load indicator

Programmable output protocol can execute a single instruction or a

macro

With external LEDs display

• With the synchronization indicator light function, with the end of the

light control module should be synchronized with the light display

(LIGHT LINK series modules are optional)

Output RS485 signal (standard J1708 BUS)

• With 485 connection error protection circuit, when the positive and

negative reverse flash prompt

Small size Beautiful appearance does not occupy space, can be easily

placed in the electric back box

All components are strictly selected by the safety certification of the

regular parts

Dimensions and product packaging accessories:

Dimension: 47 * 32.5 * 10 mm (Line length 100 mm)

Weight: 46.5 grams (With packaging)

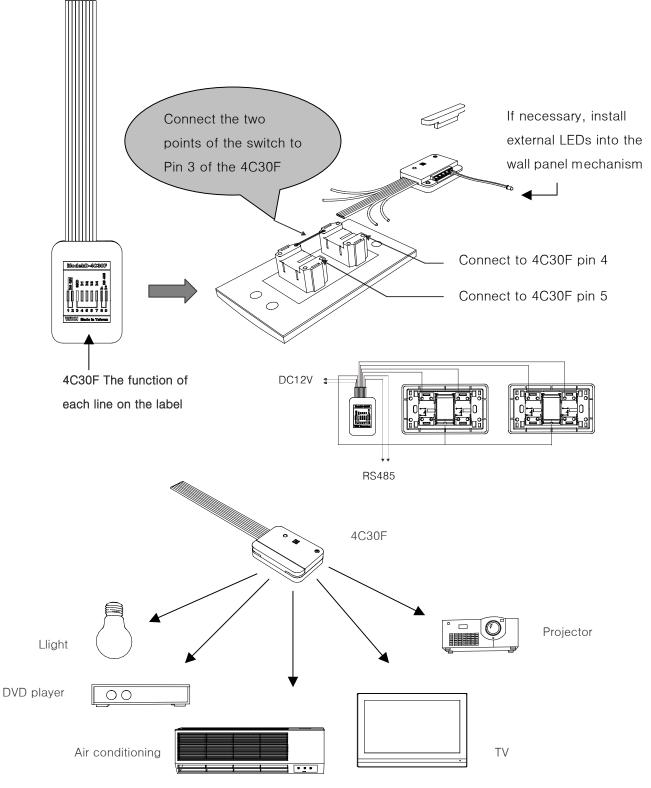
Input power: DC12V

Optional accessories: 4C30F dedicated multi-function loader (TF-60C)

Packing: environmental carton

Safety regulations: CE / FCC

Wiring examples



The product content and function, should be based on real products, the company reserves the right to modify, specifications subject to change without notice.